



Tablet (small) 768 pixels wide

- The name of the system is reduced to an abbreviation.
- · Tabs move into top title bar.
- · Most likely a few tabs will wrap.

Scrollbars Not Shown

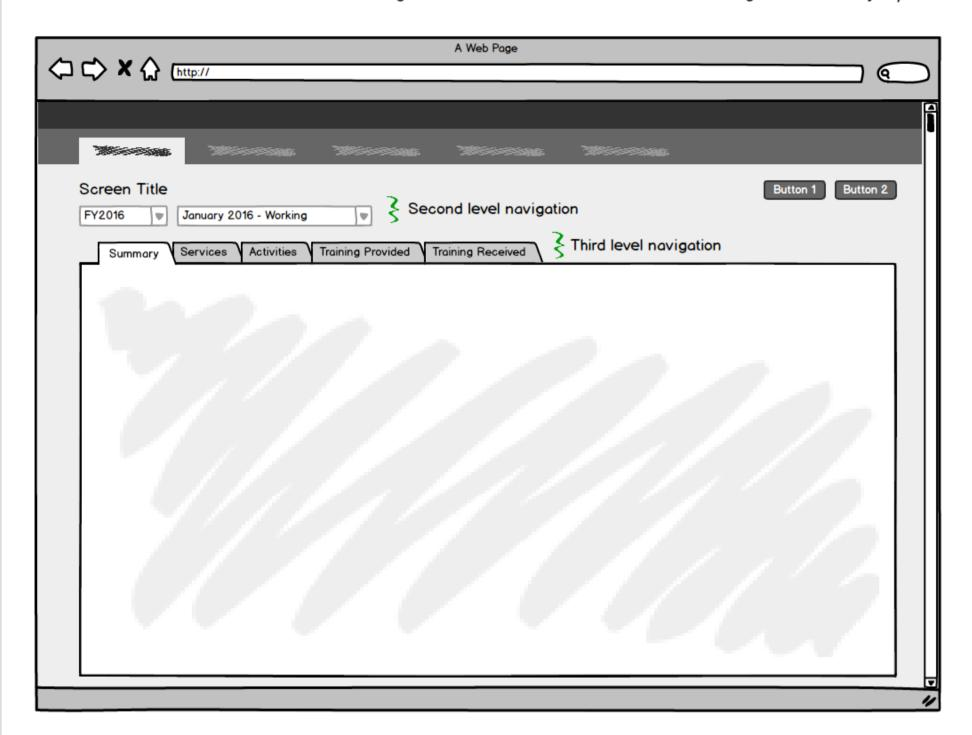
Hand gestures are used on mobile devices such as tablets and phones, and scrollbars are not displayed.

System menu



Phone (extra-small) 640 pixels wide

- The name of the system and the name of the district are reduced to abbreviations.
- · The tabs are replaced with the system menu.



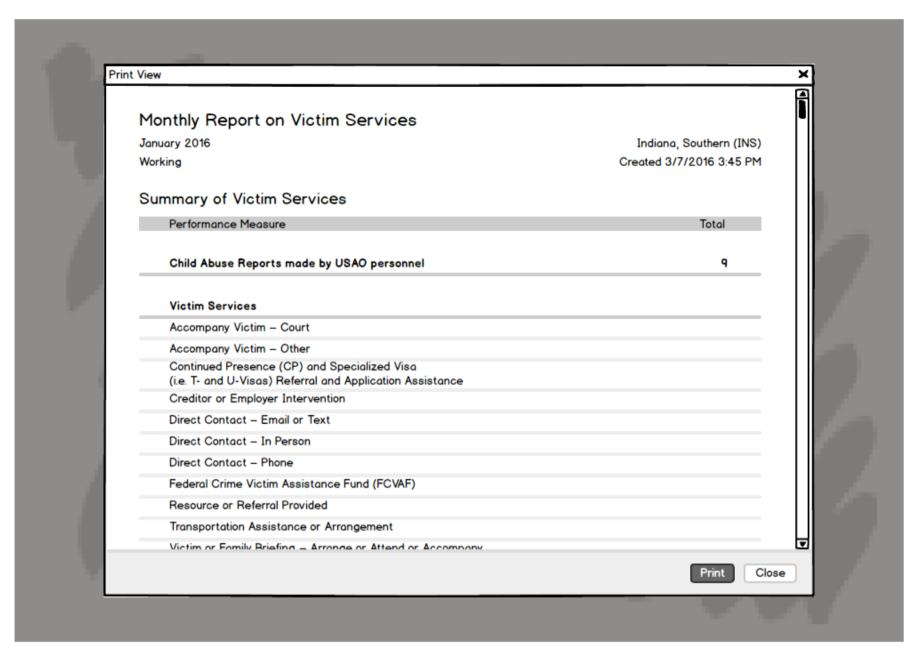
Second level navigation

Dropdown menus are used for selecting reports and lists.

Third level navigation

Tabs are used for selecting the pages or screens within a report.

At this time, only the Monthly Reports use tabs at this level of navigation.



Print View

The 'Print View' screen is shown in a modal dialog that opens from the Monthly Report.

* Service Date:	
* Victim Service Category:	
* Number of Services:	
Victim Assistance Personnel (VAP):	Bowman, Candice
	{message area}
	Save and Add Another Save Ca

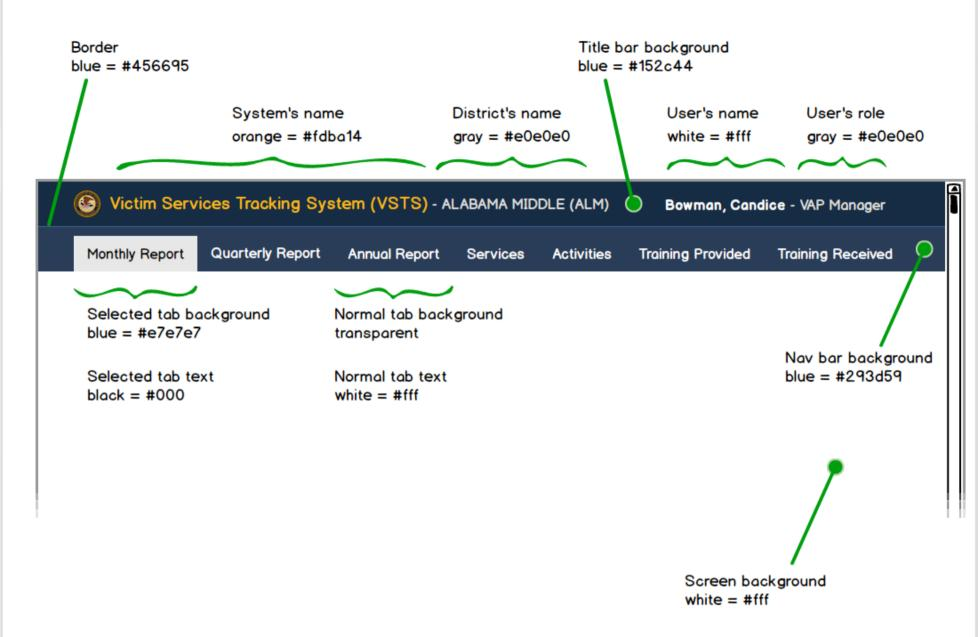
Forms

All data entry forms are shown in a modal dialogs that open from the Monthly Report.

Screen Overlays and Modal Dialogs

Large screen overlays and modal dialogs do not work well on mobile devices.

If mobile devices are frequently used to access the system, the 'Print View' screen and the data entry forms will need to be modified.



Colors

The colors for the header are based on USAnet.

Bootstrap

The color of components such as tabs, tables, buttons ... will use Bootstrap version 3.3.6 standard theme.

Accessibility (Section 508)

This color palette conforms to the guidelines for color contrast between text and backgrounds.